

Manchester BID

Week 31, 2017 30/07/2017 to 05/08/2017 Sunday to Saturday



REGION - North & Yorkshire

COUNT TYPE: Footfall

Weekly Footfall

Benchmark calculations (Year on Year and Week on Week) have been calculated using like for like data sets (only those counters available in both comparison periods) to ensure statistical accuracy

	Year to Date % Change			Year on Year % Change				Week On Week % Change				
	2017		2016		2017		2016		2017		2016	
Manchester BID		8.5 %	A	5.0 %		2.1 %	•	-9.1 %	•	-0.3 %		0.3 %
North & Yorkshire		0.2 %	•	-1.7 %	•	-2.9 %	•	-1.3 %		1.9 %		1.2 %
High Street Index(Regional City)		0.6 %	•	-1.4 %	•	-2.6 %		0.1 %		2.3 %		0.5 %
UK	▼	-0.3 %	•	-2.0 %	•	-3.5 %		0.4 %		1.9 %		0.2 %

Headlines

The change in footfall for Manchester BID over the last 52 weeks is 7% up on the previous year.

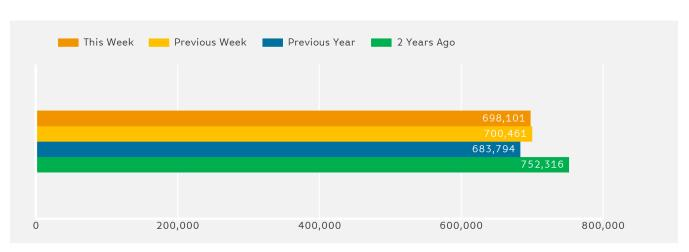
Footfall for the year to date is 8.5% up on the previous year.

The number of visitors counted for week commencing 30 July 2017 was 698,101.

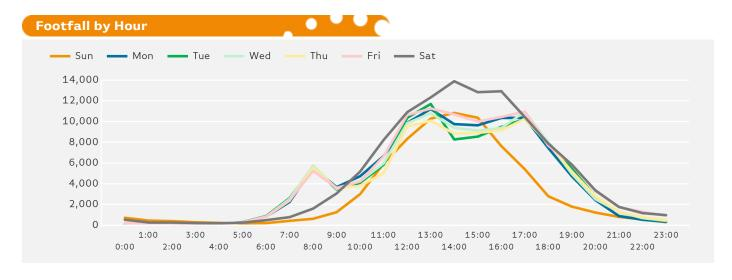
The busiest day in week commencing 30 July 2017 was Saturday with 115,302 visitors.

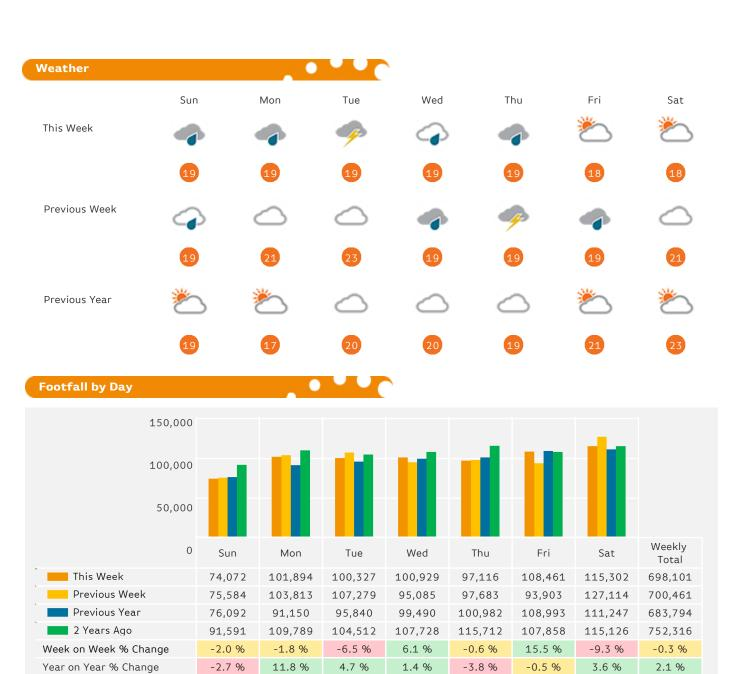
The peak hour of the week was 14:00 on Saturday with footfall of 13,883





Powered by Springboard Page 1 of 3



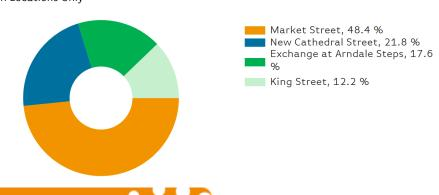


Powered by Springboard Page 2 of 3

Footfall by Location This Week Previous Week Previous Year 2 Years Ago 400,000 300,000 200,000 100,000 0 Exchange at Arndale Market Street New Cathedral Street King Street Steps This Week 152,362 85,008 337,840 122,891 87,903 Previous Week 337,630 151,118 123,810 Previous Year 293,260 177,625 111,772 101,137 2 Years Ago 279,849 228,774 120,263 123,430 Week on Week % 0.1 % 0.8 % -0.7 % -3.3 % Change Year on Year % 9.9 % 15.2 % -14.2 % -15.9 % Change

Footfall by location

Counting By Location - Main Locations Only



Footfall by Week



Year to Date % Change is the annual % change in footfall from January of this year compared to the same period last year. Year on Year % Change is the % change in footfall for this week compared to the same week in the previous year. Week on Week % Change is the % change in footfall for this week from the previous week.

Powered by Springboard Page 3 of 3