

Manchester HSI

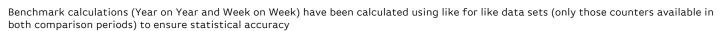
Week 17, 2017 23/04/2017 to 29/04/2017 Sunday to Saturday



REGION - North & Yorkshire

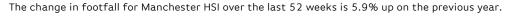
COUNT TYPE: Footfall

Weekly Footfall



| | Year to Date % Change | | | Year on Year % Change | | | | Week On Week % Change | | | | |
|----------------------------------|--------------------------|--------|------|--------------------------|----------|--------|------|--------------------------|------|-------|------|--------|
| | 2017 | | 2016 | | 2017 | | 2016 | | 2017 | | 2016 | |
| Manchester HSI | | 10.1 % | | 7.1 % | | 12.5 % | | 5.4 % | | 7.7 % | • | -7.4 % |
| North & Yorkshire | | 0.8 % | • | -2.9 % | A | 2.1 % | • | -3.5 % | | 1.9 % | • | -5.2 % |
| High Street Index(Regional City) | | 1.7 % | • | -1.5 % | • | -0.1 % | • | -2.0 % | | 3.9 % | • | -1.9 % |
| UK | | 0.3 % | • | -2.9 % | ▼ | -0.5 % | ▼ | -2.3 % | | 3.2 % | • | -1.3 % |

Headlines



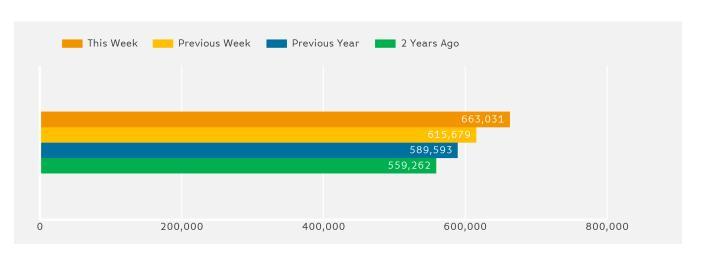
Footfall for the year to date is 10.1% up on the previous year.

The number of visitors counted for week commencing 23 April 2017 was 663,031.

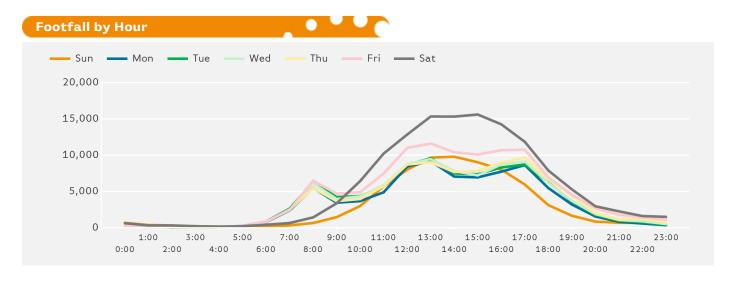
The busiest day in week commencing 23 April 2017 was Saturday with 130,984 visitors.

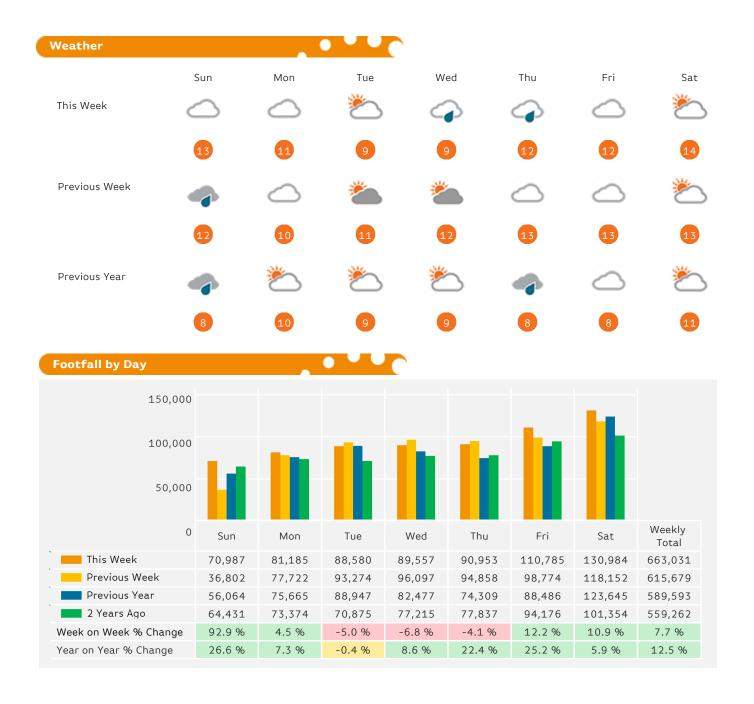
The peak hour of the week was 15:00 on Saturday with footfall of 15,594

Footfall Totals by Week



Powered by Springboard Page 1 of 3





Powered by Springboard Page 2 of 3

Footfall Totals This Week Previous Week Previous Year 300,000 200,000 100,000 0 Exchange at Arndale Market Street New Cathedral Street King Street Steps This Week 329,043 138,758 107,524 87,706 Previous Week 303,322 128,772 102,912 80,673 Previous Year 135,698 92,999 83,790 277,106 2 Years Ago 282,198 116,075 82,080 78,909 Week on Week % 8.5 % 7.8 % 4.5 % 8.7 % Change Year on Year % 18.7 % 2.3 % 15.6 % 4.7 % Change

Footfall Totals

Counting By Location - Main Locations Only





Year to Date % Change is the annual % change in footfall from January of this year compared to the same period last year. Year on Year % Change is the % change in footfall for this week compared to the same week in the previous year. Week on Week % Change is the % change in footfall for this week from the previous week.

Powered by Springboard Page 3 of 3